Pakistan







Extended Visit Workbook Key Stage 2

List of things to take:

- a pen
- \cdot a pencil
- a rubber
- crayons
- glue stick
- camera -

you don't have to use a camera unless you want to

• some extra paper or a notepad

Don't worry if you can't answer all the questions. Do what you can.

© Ethnic Minorities Support Service Oldham Metropolitan Borough Council Designed by Oldham Council Design Service 0161 911 3053





Acknowledgements:

Oldham EMSS Sheffield EMAS Sandwell EMAP South Yorkshire DEC Sheffield Attendance and Inclusion Service

Text by: Joan Collins Sandy Nott Abbe Qayyum

Photographs: Abbe Qayyum, DEC (SY)

With thanks to:

Satty Chand, Lodge Primary School, Sandwell Helen Stant, Albion Junior School, Sandwell Carterknowle Junior School, Sheffield NALDIC NASSEA

The people of Pakistan who allowed us to photograph them.

Sandwell address:

S.E.M.A.P Training and Development Centre Popes Lane, Oldbury, West Midlands B69 4PJ Telephone & Fax: 0121 569 4479

Additional copies of the Pakistan Workbook can be obtained from: Ethnic Minorities Support Service, Centre for Professional Development, Rosary Road, Fitton Hill, Oldham OL8 2QE. Telephone: 0161 911 3668 / 3669 / 3670 E-mail: els.emss@oldham.gov.uk

Further resources on Pakistan for teachers can be obtained from DEC (SY), Scotia Works, Leadmill Road, Sheffield S14SE Telephone: 0114 241 2750

ISBN 1 897630 10 7















Α	Messad	e to	Parents	and	Carers
- · ·				4.14	cq. c. o

This workbook has been developed to recognise and record the learning experiences of your child during the time they are in Pakistan. It provides a range of activities which aim to stimulate personal development and enable continued learning. The activities have clear links with the national curriculum which your child is following in school.

We hope that you will encourage and support your child to attempt as many activities in the workbook as possible. When your child returns to their school we hope that he / she will be able to share their workbook and their experiences with their teachers and other pupils.

We hope that you and your family enjoy your visit to Pakistan and find the workbook a useful record of your visit.

School	

Phone number _____

Contact person _____





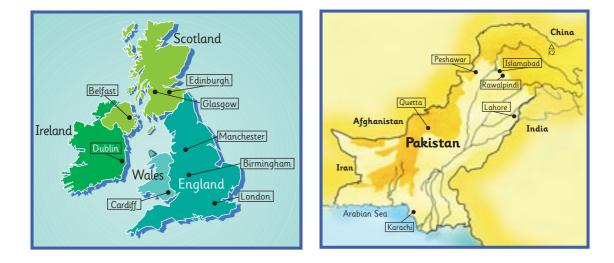
Contents Page

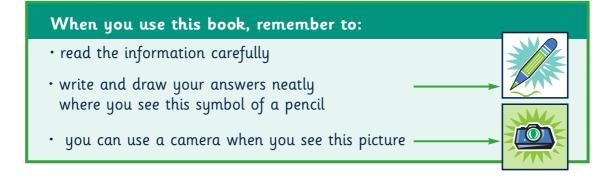
Getting ready to go	1
My journey	4
About Pakistan	8
Houses	14
Family and friends	20
Food and cooking	23
Clothing	27
Jobs people do in Pakistan	29
Games people play	32
Transport	35
Shopping	38
Animals	42
Plants	44
Buildings	45
Schools	49
Festivals and celebrations	51
Remembering	54
National Curriculum Links	62






Getting ready to go





My family is going to Pakistan.

Here is a picture of me with my family.









My name is

I am going to Pakistan with _

What did you pack in your suitcase?

Draw and label some of the things you packed in the suitcase below.





Before you went...

Did you do any of these activities? Tick the boxes

I went to see the doctor.

I had my photograph taken.

I bought some presents.

I bought some new clothes.

I said goodbye to my friends.

Choose one thing that you did and write about it.







My Journey





Going to the airport

Circle the type of transport that you used.

train	car	bus	coach				
boat	bike	motorbike	taxi				

How long did it take you to get to the airport?

 	hours

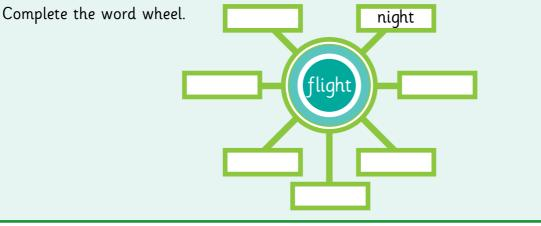


At the airport

Write about three things that you saw at the airport.





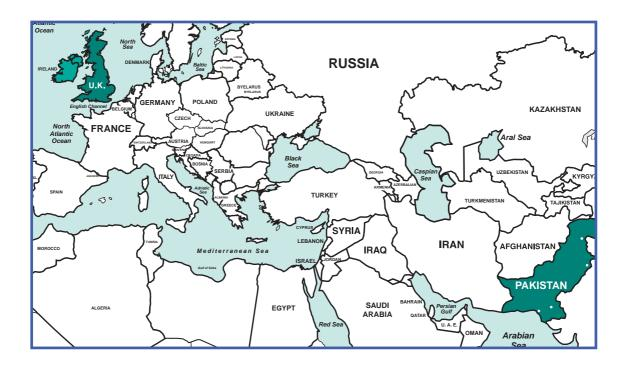






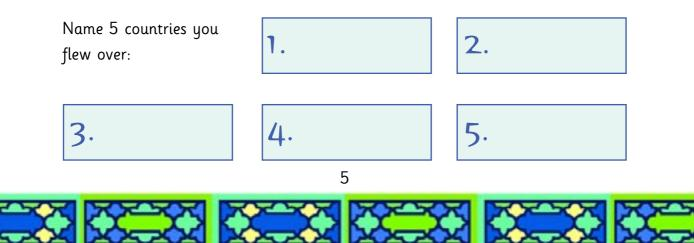


Choose three words from the word wheel to write into sentences.





Mark your journey to Pakistan on the map. Look at the video on the plane. You can follow your journey on the video.





What did you like best about your journey?	Write three sentences about it.
1	
2.	
3	



Maths questions about the journey

How long were you on the plane?

How many people sat in your row?

If there were 10 rows, and every seat had someone in it, how many people were there altogether on the plane?

There were 18 children on the plane. How many adults were there?

How many drinks would be needed if everyone wanted two drinks each?

You can do your working here.





safety belt

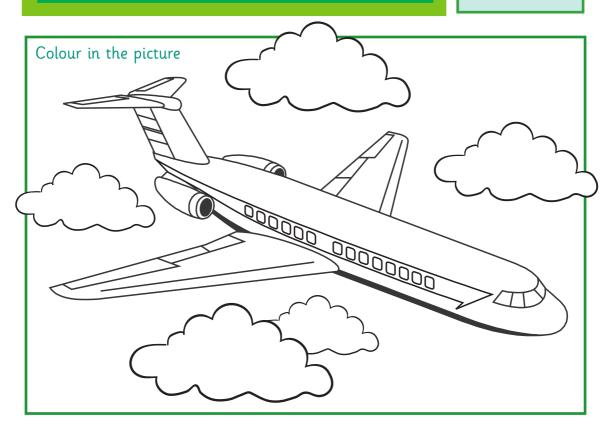
tail

window seat

wings

е m е n a р е 0 r a i b t t m s u W V Χ a 0 d f S У g S h S a е е f f k j р g g S S W 0 i d a b е g С r е a Ζ е t g t S a W h n n 0 a f У i Χ j V 0 m р a е 0 i е t k i. t b r е U W n f b Ζ m Χ L a a r a r е i i b t р k g С С 0 С i g У е n k t Χ n е r d t 0 S е a W S W n W

Aeroplane wordsearch









About Pakistan

elcome to Pakistan Pakistan is a big country. It is more than three times bigger than Britain. There are over 130 million people living in Pakistan compared with 60 million people living in Britain and 68 different languages are spoken.



Put these important cities on the map.

1. Islamabad

2. Lahore

3. Karachi

4. Mirpur





VEATE BANK OF PARIS

Midlanda.

Money and Stamps

In 2003 100 rupees were about the same as \pounds 1.00. So 1 rupee would be about the same as 1p.

These stamps are used in Pakistan.They are 5 rupees, 10 rupees,12 rupees, 15 rupees and 25 rupees.

In 2003 it cost 30 rupees to send a letter to England.

Which stamps could you choose to make 30 rupees?



Draw them here.

Can you find another way?





On some of the stamps and money there is a picture of a very important man.

Ask an adult you know to help you write his name and tell you something about him.

You can write in English or Urdu.





The man's name is _



Can you write about why this man is important?





Weather

In July and August Pakistan has a rainy season called "The Monsoon". In the monsoon season it is very hot and sticky. It rains heavily most days and sometimes it causes floods. Ask one of your family to describe the monsoon season.

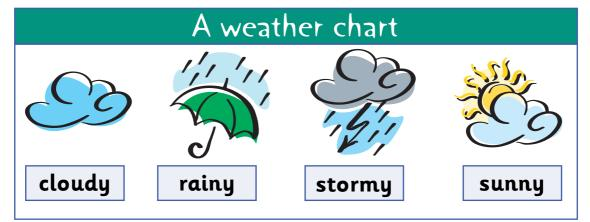
muddy

An adjective is a describing word.

hot

Put some adjectives about the monsoon in the clouds around the umbrella. Some have been done for you.

Complete the weather chart for one week. You can use these symbols:




Sunday	Monday	Tuesday	Wednesday	Thursday	Friday	Saturday
	Sunday	Sunday Monday	Sunday Monday Tuesday	Sunday Monday Tuesday Wednesday	Sunday Monday Tuesday Wednesday Thursday	Sunday Monday Tuesday Wednesday Thursday Friday



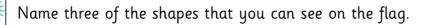


The Pakistani Flag





Colour the flag carefully.







Ask someone in your family what the shapes on the flag mean. Name three places where you have seen the flag.





Choose one of the places and draw it with the flag on it.







Urdu writing



You will see Urdu writing everywhere. Urdu is the national language of Pakistan.




Ask someone to help you to write your name in Urdu.





Ask someone to tell you what this Urdu writing means.

Copy the writing and write what it means in English







Houses



What is the name of the town or village where you are staying?



Name the nearest big town.

Draw a picture of the house where you are staying.







Your home in Pakistan



Draw a plan of the rooms on the ground floor of the house.

Write your answers to the questions in sentences.



What do you sleep on?



Draw it in this box.

Do you have electricity? If so, how many hours can you use it?_____






In the kitchen



This woman is cooking. Who does the cooking in your house? Who helps?





What is the woman in the picture cooking on?_



Ask an adult you know to write its name in Urdu.



What do you think she is cooking? __








Kitchen wordsearch














Pakistani houses and English houses







Pakistani house



Write some sentences about your house in England and the house where you are staying in Pakistan. Here are some words to help you.

roof	roof veranda win		garage	garden	
			Start I Here	ou help Ahmed andmother's hou	get to se?





Measuring your house

Outside the house



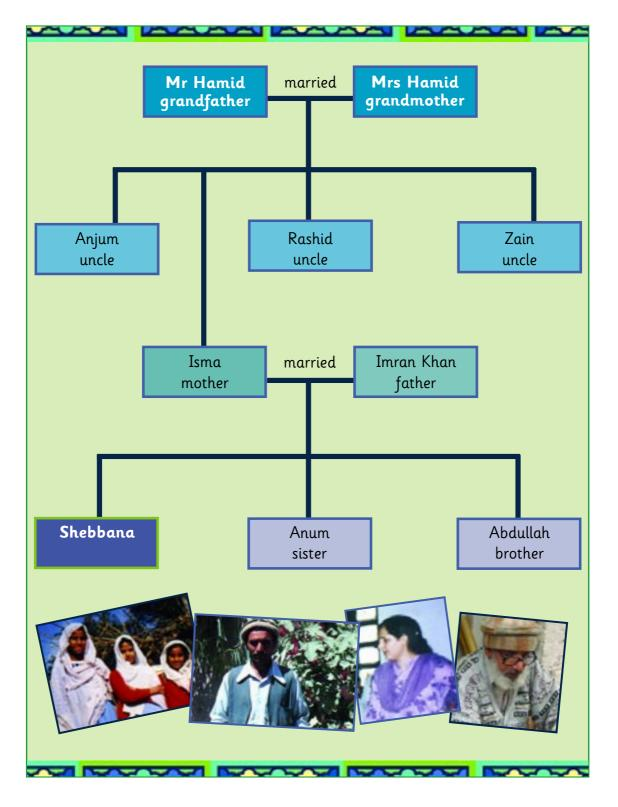
Do you grow anything outside the house? Draw and label some of the things that you grow.





Family and Friends

Families are important in Pakistan. Here is a family tree for Shebbana.









Draw your family tree

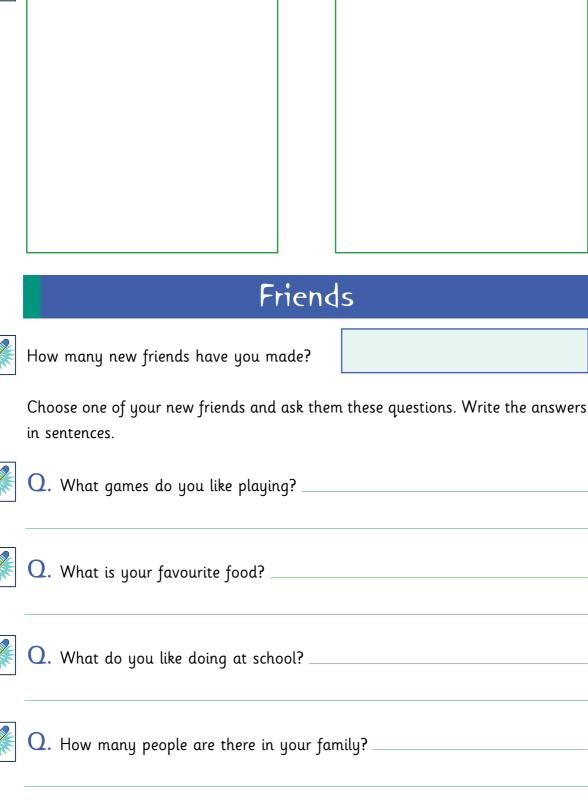
Your name		







Write the name of, or draw, one relative who is older than you and one who is younger than you. You can write and draw if you wish.






Food and cooking



Your food might be a bit different while you are in Pakistan. Fill in this chart to show what you had to eat on one day. You can write, draw or do both.

Day							
Breakfast	Midday	Evening					

What is your favourite meal in Pakistan? Draw it on the plate.





Fruit and vegetable wordsearch

Look at the wordsearch and find as many types of fruits and vegetables as you can.

apples				1								
banana	S	r	е	р	р	е	р	W	t	S	a	е
beetroot	е	b	S	е		р	р	a	f	р	n	n
carrots	-	_			-	•				•		
cucumber		е	е	t	a	m	0	t	0		р	a
grapes	r	е	р	z	r	m	Ζ	u	g	n	е	i
guava	14	+	•	0	0	0				0	•	
lemon	r	t	a	a	е	a	X	ſ	n	a	С	0
lettuce	е	r	r	n	b	S	е	n	n	С	u	
mango	h	0	a	0	m	b	k	i	n	h	t	е
melon	b	U	g	a	m	U	n	1	n	11	ι	C
aubergine	W	0	a	n	u	a	u	р	0	b	t	m
onion	0	t	V	0	0	α	n	r	i	m	е	0
peppers	a	ι	V	a	С	q	n	1	-	111	С	U
spinach	r	n	a	b	u	h	Χ	g	n			n
strawberries	t	W	u	е	С	a	r	r	0	t	S	r
sugar cane	L	VV	u	C		u	-	•	U	Ľ	3	
turnip	S	u	g	a	r	С	a	n	е	g	i	W



Can you spot the differences?

Look at both of the pictures below and see if you can spot 7 differences between them. Mark them on picture B.









Something nice to eat

Look at the picture.

These men are selling something nice to eat.

Do you know what it is?



Write the name in the box.





Have you tried this?

yes

no

Complete the sentences choosing the correct words from the box. Ask an adult that you know if you need help.

	sweet	sour	peel	suck	chew	drink	cook
2	off the ski	tastes n and then s, people wi	you	i	t.	u have to ad of eating	this food.









These pictures show people making chapattis.

Most people in Pakistan eat chapattis every day.

Ask someone in your house how to make chapattis. Write down a recipe for making chapattis.

How to make chapattis			
You will need:			
F .			
First you:			
Next you:			






Clothing

Pakistan is a very hot country so you will wear different sorts of clothing.

In the boxes draw pictures of some clothing showing what you wear in England and what you wear in Pakistan.

In England





What is different about the clothes you wear in Pakistan? Answer the questions below.



Are the clothes loose or tight - why?



What sort of materials are the clothes made from? ____



What colour is most common. Do you know why? _____









True or False



Tick the correct boxes

	True	False
Pakistan is in Europe		
Pakistan is to the East of England		
Pakistan is smaller than England.		
The capital city of Pakistan is Islamabad.		
In Pakistan you need to wear lots of clothes to keep warm all year round.		
Rice is one of the main foods eaten in Pakistan.		
The Pakistani flag is red and blue.		
Pakistan is more crowded than Britain. (see page 8)		





Jobs people do in Pakistan



Make a list of all the jobs that you have seen.





Choose one of the jobs that you have seen. Draw a picture and write about it.









Maths activities about jobs

This man is making footballs.

He has made lots of footballs.

Look at the picture below and estimate how many balls you think he has made.

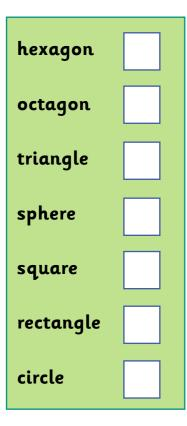
Write the number in the box.






Tick the shapes that you can see in the picture.









Games people play



What games do you like playing?

1.

- 2.
- 3.

Have you seen people taking part in these activities in Pakistan?




Can you name the four activities.



2









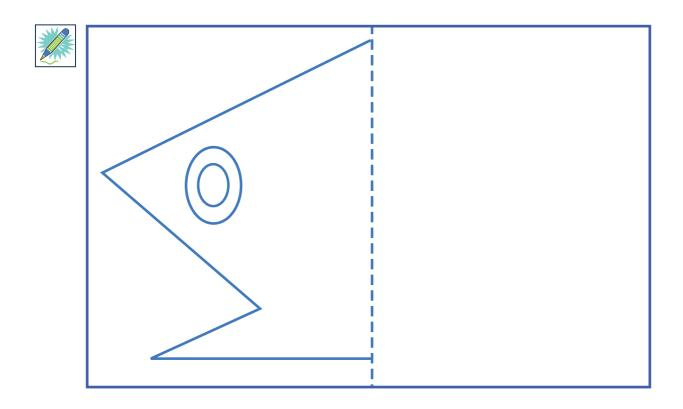


Basant

These are pictures of the Basant kite flying festival. People in Pakistan fly kites at the end of winter to welcome spring. There are two types of kites, the Patang kite and the Gudha kite.



The picture shows a Gudha kite. A Gudha kite is symmetrical. Only half of the kite has been drawn. Can you draw and colour the rest of the kite to match?







Pakistan's national game

Pakistan's national game is cricket.

In one day cricket there are 50 overs played. There are 6 balls in an over. Do you know how many balls there are in 50 overs?





There are ____

_ balls in 50 overs.







Transport





How do people travel from place to place?

Write a list of the different kinds of transport you have seen.

Ahmed and Shebbana made a survey of the traffic near their house.



This is their tally cho	art.			Remember	1111 = 5
Transport			Number		Total
Bus					4
Bicycle	1111	Ш			
Car	1	1111			
Cart	Ш				
Tanga	Ш				
Motor bike	1111	1	П		

Complete the total column.

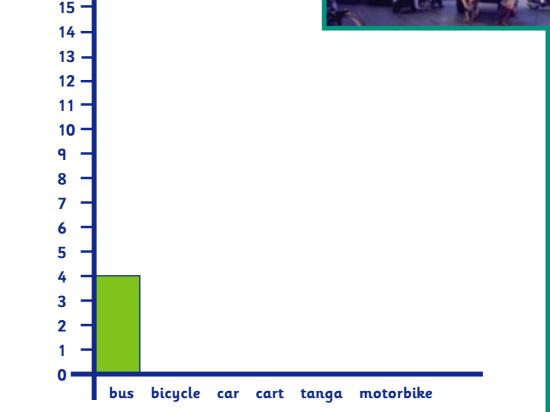




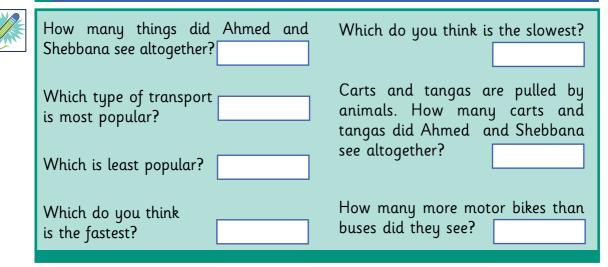
|--|

Using the information from the tally chart complete this bar chart to show the number of vehicles Ahmed and Shebbana saw. The first one has been done for you





Using your bar chart













Shopping





Look at these shops in Pakistan and write down as many differences as you can see between them and shops in Britain.

Shops in Pakistan	Shops in Britain













In Pakistan you see many people selling things in the street. What things can you buy that you don't see in England?





Shopping Maths questions



If you bought 12 apples, 6 oranges and 2 melons, how many pieces of fruit would you have altogether?

If you gave 5 apples to your friends, how many apples would you have left?

If you cut each melon into 8 pieces, how many pieces will you have?

Anmed S Shop	ping List
a cricket bat	
a football	
an ice cream	
an apple	
an orange	
Can you find out each item for him?	the price of

Shopping for presents



Did you buy presents to take home for your family and friends? Draw some of them and label them.

Get an adult to help you to label them in Urdu as well as in English.





Animals



Make a list of animals that you have seen and say where you saw them.

Animals	Where I saw them					


Some animals have to work. Draw a picture of some animals that you saw working and write about one of them.











Animals that provide us with food






Some animals provide us with food. The goats and the buffalos in the pictures provide us with milk. Do you know the names of any other animals that provide us with food?

Write what they are called in the box.










Plants

You will see lots of different plants in Pakistan.



Find one plant. Write its name. Draw and colour it carefully. Label it with these words.

flower	
1	
leaf	
stem	
root	






Which three things are needed for a plant to grow? Write their names in the boxes.

1.		2.		3.
----	--	----	--	----

What would happen if the plant did not have one of these things? Write a sentence.







Buildings



This picture shows a town in Pakistan. Look at the buildings and make a list of things that are different from buildings in England. The first one is done for you..



There are no gardens

2		








Draw a building that you can see near where you are staying.





Special Buildings




This is the **Bad Shahi Mosque** in Lahore. Long ago the Mogul kings used this mosque to pray in. Now, lots of people go there to pray.

This is the **Lahore Fort**. It was built by the Mogul kings to defend themselves. There used to be lots of soldiers there.



This is **Sialkot railway station**. It was built a long time ago but people still use it today.

This is the **Shah Faisal Mosque**. It is the largest mosque in Islamabad. It was built recently. Lots of people go there to pray.










All the special buildings have been built very carefully. The builders used many different shapes to make them look interesting. Draw some of the shapes that you can see.








Inside buildings in Pakistan

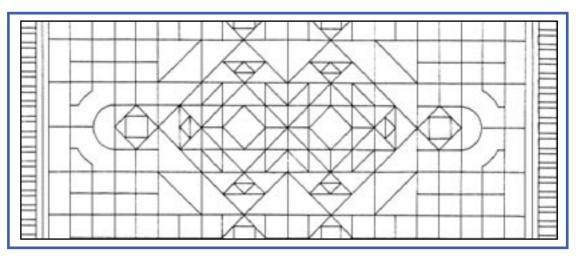
Inside many buildings in Pakistan you will see beautiful patterns made with tiles. Some are on the floor and some are on the wall.





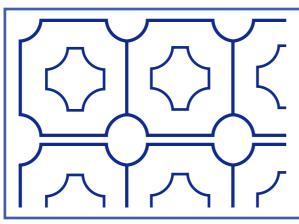


Colour the pattern below





Someone has started this pattern. Can you finish it and colour it?





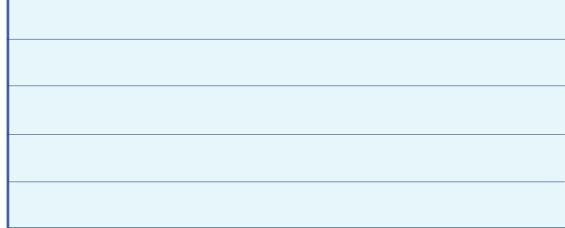


Schools

Do you or any of your relatives go to school in Pakistan?

Write about what it is like in the school. Write in sentences.





These children go to school in Pakistan. Write down some differences between schools in England and schools in Pakistan.







classroom in Pakistan	classroom in England





These people work in schools.



Who do you think they are?



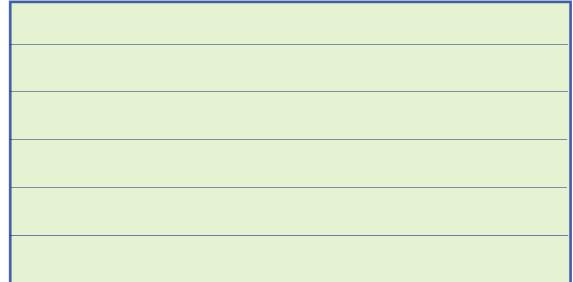
Going home

These children are going home from school.

Imagine what their journey is like and write about it.











Festivals and celebrations




Festival wordsearch

е	m	a	r	r	a	S	i	d	n	a	n		
i	W	b	a	h	d	a		u	d	i	е		
d	r	t	m	0	n	m	m	р	b	h	W		
u	h	b	a	S	a	n	t	a	f	S	у		
Ι	Ζ	m	d	g	0	0	n	n	Х	h	е		
f	h	Х	a	a	р	n	Ζ	S	g	a	a		
i	a	i	n	u	u	0	a	С	n	b	r		
t	j	I	b	j	n	Z	S	S	i	r	У		
r	j	b	a	q	W	u	n	V	d	a	t		
Х	k	r	t	d	е	b	f	n	d	a	m		
b	i	r	t	h	d	a	у	g	е	t	Х		
m	S	u	i	е	W	С	r	n	w	Ζ	b		



Have you celebrated any of these festivals during your visit? What did you enjoy the most?









Can you name any festivals you have celebrated in England?






Here are some pictures from a wedding in Pakistan.




	-
172	
	۰.
\sim	

Write about what each picture is showing

1			









Have you been to a wedding during your stay? Tick the right box.





Draw a wedding invitation card or design one of your own. You can write in English or Urdu



Make a list of things you might eat at a wedding.

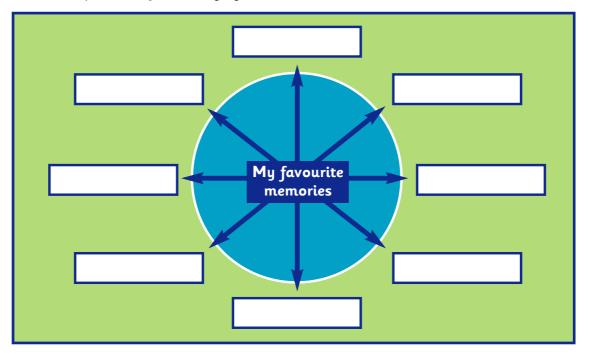
1	5
2	6
3	7
4	8



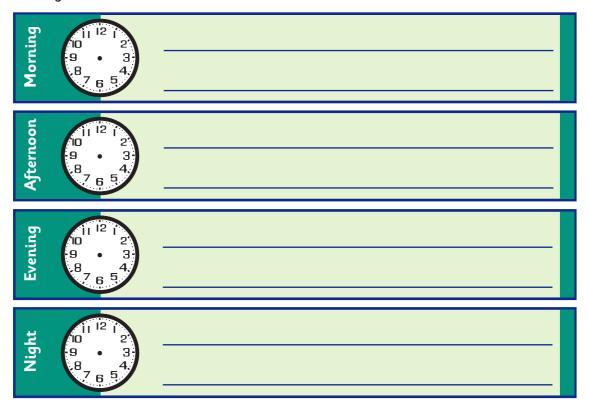


Remembering

When you get back to England you will want to remember your visit to Pakistan. Make a topic web of the things you will want to remember.



This diagram shows a day in Pakistan. Draw the time on the clock and write down what you did next to it.







Remembering things to collect

You will want to take things back to England to help you remember your visit.

Make a list of things you will collect. Some are done for you.



1 a bus ticket	6
2 photographs	7
3	8
4	9
5	10

Draw some pictures






My Scrapbook of Pakistan



On these pages you can draw pictures and patterns or glue anything that you would like to keep such as bus tickets, photographs or food wrappers.











Arriving home

These pages are for you to fill in when you get back home.



Did you enjoy your visit to Pakistan?_____



Was it what you exp	ected? Explain w	hy?	
What was different?			




Make a list of 5 things you liked.



Was there anything you did not like ?

١
2
3
4
5









What do you remember most?



Use the box to describe all the things you can think of.



Now, using these ideas and favourite memories, make a poster to show what it was like in Pakistan and to encourage your friends to go.





When you have finished this book, show it to your parents and your teacher.













National Curriculum Links

Content	Page	N.L.S.	N.N.S.	Geography	Other
Getting Ready To Go		Y2 Term 3 T20			
My Journey		Y3 Term 1 W6	Y3 67	2c	
About Pakistan			Y4 78 Y3 63	2c	
Weather		Y3 Term 2 S2,3 Y4 Term 2 T23	13 05	1a, 1b, 3a	Speaking & Listening Eng 1 9a
Pakistani Flag					Speaking & Listening Eng 1 9a
Houses		Y3 Term 1 T11 Y3 Term 1 - S10, S11, S12	Y2 73,75	3c, 2e	
Family and Friends		Y4 Term 2 T20 Y4 Term 2 T 23			Speaking & Listening Eng 1 9a
Food and Cooking		Y4 Term 2 T23 Y3 Term 1 S11 Y3 Term 2 T16 Y4 Term 1 T25			
Clothing		Y4 Term 1 T19			Science (KS1) Sc3 1a
Jobs		Y3 Term 1 T22	Y3 17	За	
Games			Y3 85 Y4 82	За	
Transport			Y3 93 Y4 114	1b	
Shopping		Y3 Term 1 S13	Y3 67	3f, 1b	
Animals		Y3 Term 1 T22 Y3 Term 1 S13		1b	
Plants					Science (KS1) Sc2 3b, Science (KS2) Sc2 1b,3a
Buildings				3f	Art 4a
Schools		Y3 Term 1 T22 Y4 Term 2 T13		Зf	
Festivals & celebrations		Y3 Term 1 T22 Y2 Term 3 S20			Art 2c
Remembering		Y4 Term 2 T21 Y4 Term 3 T25 Y3 Term 2 T17	Y3 79	3f	















OLDHAM

